



Beta-beams

A.Fabich AB department, CERN

On behalf of the Beta-beam study group

http://cern.ch/beta-beam



Outline



- Introduction
 - History
 - **EURISOL** design study
- Beta-beam baseline design

Layout envisaged within EURISOL DS (task 12)

- The baseline layout
- Ion production
- **RCS** layout
- Bunch merging for stacking in the decay ring
- Decay ring design issues
- Challenges
 - Target and source
 - Decay losses in the accelerator chain
- Non-baseline options beyond the EURISOL design study
 - High gamma beta beam
 - EC beta beam
- Conclusions



History of Beta-beams



- Beta-beam proposal by Piero Zucchelli:
 - A novel concept for a neutrino factory: the beta-beam, Phys. Let. B, 532 (2002). 166-172.
- AIM: production of pure beams of electron neutrinos (or antineutrinos) from the beta decay of radioactive ions, circulating in a decay ring
- First ideas on conceptual design of the accelerator complex presented at NuFact'02 ("The Beta-beam working group").
- From 2005: Conceptual design study for a Beta-beam complex within the **EURISOL DS**
- Upcoming ideas for different concepts: low energy, high energy, EC beams,



Design study



EURISOL Design Study

- Within the 6th framework program of EU
- Running 2005-2008
- Technical Design Report for EURISOL.
- Conceptual Design Report for Beta-Beam (first study).

The baseline scenario

- Avoid anything that requires a "technology jump"
 - Reduce time effort
 - Minimize costs
- Make use of a maximum of known technology and existing infrastructure
 - ISOL technique
 - Based at CERN: PS and SPS machines

The Beta-beam Design Study is aiming for:

- A beta-beam facility that will run for a "normalized" year of 10⁷ seconds
- An annual rate of 2.9*10¹⁸ anti-neutrinos and 1.1*10¹⁸ neutrinos (¹⁸Ne) at $\gamma = 100$



Neutrino beam "layout"



- The neutrino beam at the experiment has the "time stamp" of the circulating beam in the decay ring.
- The beam has to be concentrated in as few and as short bunches as possible to maximize the peak number of ions/nanosecond (background suppression).
- Aim for a duty factor of $10^{-3} \rightarrow$ this is a major design challenge!
- Intensity design values in the decay ring

⁶Helium²⁺

¹⁸Neon¹⁰⁺ (single target)

Stored ions: 9.7x10¹³ ions

Stored ions: 7.8x10¹³ ions/s

Rel. gamma: 100

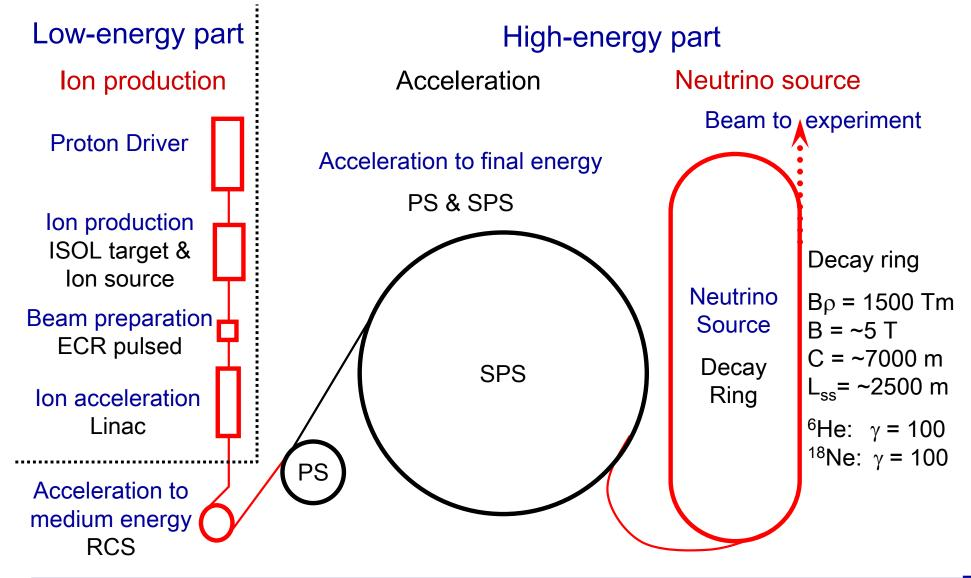
Rel. gamma: 100

Translates to design values for the (anti-)neutrino rate with the stated layout of the decay ring



Beta-beam baseline design







Isotopes



Ion choice

- Possibility to produce reasonable amounts of ions
- Noble gases preferred simple diffusion out of target, gas phase at room temperature
- Not too short half-life to get reasonable intensities
- Not too long half-life as otherwise no decay at high energy
- Avoid potentially dangerous and long-lived decay products

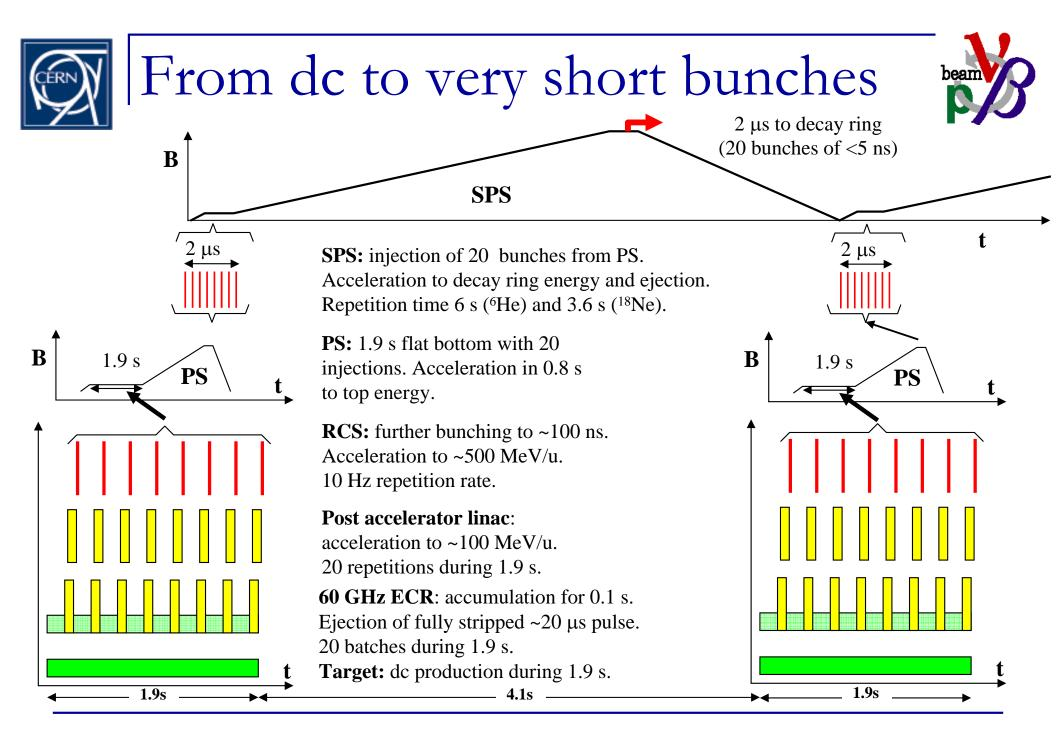
Best compromise

⁶Helium²⁺ to produce antineutrinos: ${}_{2}^{6}He \rightarrow {}_{3}^{6}Li \ e^{-}\overline{\nu}$

Average $E_{cms} = 1.937 \text{ MeV}$

■ ¹⁸Neon¹⁰⁺ to produce neutrinos: ${}^{18}_{10}Ne \rightarrow {}^{18}_{9}F e^+ V$

Average $E_{ems} = 1.86 \,\mathrm{MeV}$



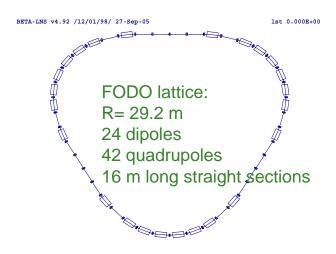


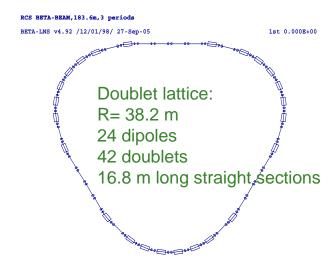
Rapid Cycling Synchrotron



- Fast cycle to reduce decay losses at low energy
- High(er) top energy desired
 - relax space charge problems
 - reduce decay losses during accumulation in the PS
- $B\rho = 1 T * 11 m$

	f [Hz]	B _{min} [T]	B _{max} [T]
bb ⁶ He ²⁺	10	0.404	1.0
bb ¹⁸ Ne ¹⁰⁺	10	0.242	1.0
ISIS	50	0.18	0.7
AUSTRON	25 (50)	0.204	0.94
JPARC	25	0.253	1.01





A. Tkatchenko, IPN Orsay

RCS BETA-BEAM, C=154m, 3 periods



Decay ring design aspects



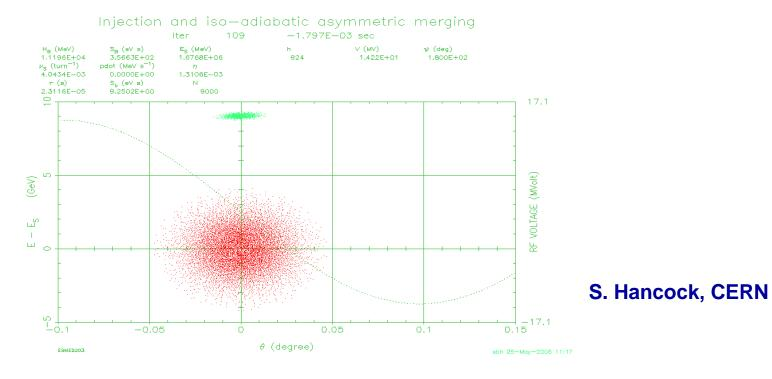
- The ions have to be concentrated in very few, very short bunches.
 - Suppression of atmospheric background via time structure.
- There is an absolute need for stacking in the decay ring.
 - Not enough flux from source and injection chain.
 - Life time is an order of magnitude larger than injector cycling
 - 80 s (167 s) as compared to 6 s (3.6 s) SPS cycling
 - We need to stack at least over 10 to 15 injector cycles.
- Stacking with a new injection/merging technique was developed (asymmetric bunch merging in longitudinal phase space)



Asymmetric bunch pair merging



 Moves the fresh bunch into the centre of the stack and pushes less dense phase space areas to larger amplitudes until these are cut by the momentum collimation system.



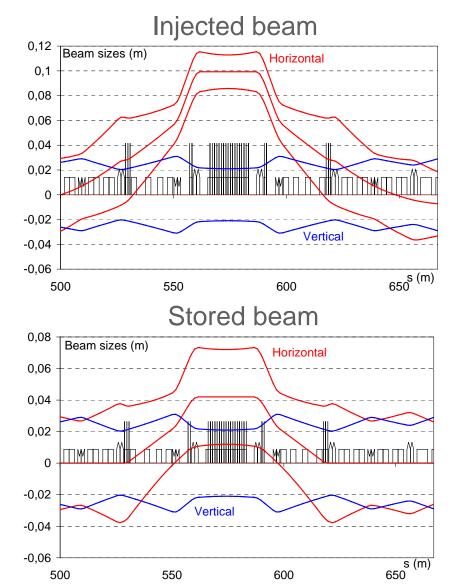
 Stack and fresh bunch need to be positioned in adjacent "buckets" of the dual harmonic system (12.5 ns distance!)



Injection section







The beam bump is about 4.2 mm

Kicker half-apertures enlarged: 11 cm. Their field has increased (0.3 T)

Some magnet apertures are quite large : we need a 8 cm half-aperture just after the injection section. Special magnet at this point?

Concerning the quadripoles in the injection section, the fields are quite reasonable (less than 1.5 T with a 6 cm radius)

All ions in the decay ring are "lost":

- decay losses
 - Simulated 10 W/m maximum
- collimated



Challenges for the study



- Isotope production
- Efficiency of ECR source for single charge states
 - Development of 60 GHz source required
- The self-imposed requirement to re-use a maximum of existing infrastructure
 - Cycling time, aperture limitations, collimation systems etc.
- The high intensity ion bunches in the accelerator chain and decay ring
- The small duty factor
- Excessive space charge at PS injection.
- Decay losses



Ion production



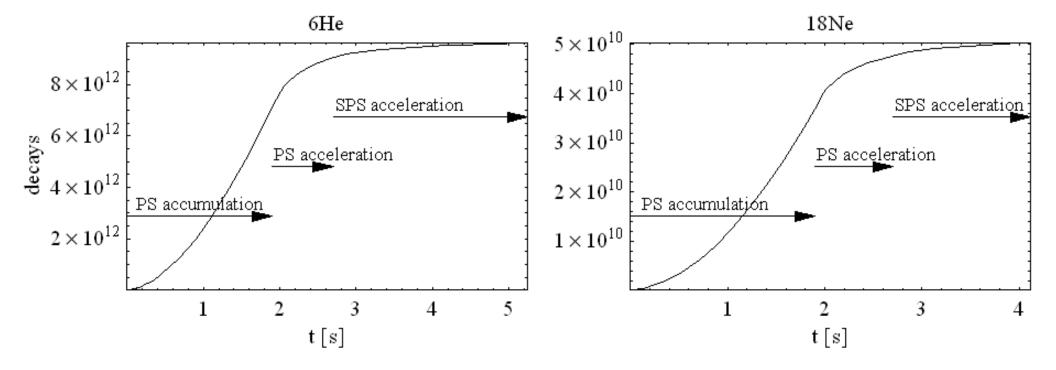
The present status is (after 9 months of the 4-year design study):

- Antineutrino rate (and ⁶He figures) have reached the design values but no safety margin is yet provided.
- Neutrino rate (and ¹⁸Ne figures) are more than one order of magnitude below the desired performance.
 - Still missing factor (~25) for ¹⁸Ne production
 - Without change of base-line scenario: asks for improvement of isotope production/preparation
 - First step beyond current baseline could be an accumulation scenario at low energy
- ¹⁹Ne no immediate solution (for baseline scenario)
 - Production rate much higher, but ife time 10 times higher
 - Needs acceleration and storage of a much higher number of ions
 - Limited by space charge in the PS and SPS



Decay losses





- ~90% of all "unwanted" decays occur in the PS
- Can be translated into power losses and compared with "existing" high intensity operation ...



Power losses



machine		CNGS [5]	Beta-beam		
			⁶ He	¹⁸ Ne	
RCS	loss/cycle [ions]	-	$6.4 * 10^{11}$	$0.3 * 10^{10}$	
	loss/cycle/l [ions/m]	-	$1.1 * 10^{10}$	$5*10^{7}$	
	E _{loss} /cycle[kJ]	-	0.184	0.005	
	$P_{loss,average}^{-1}[W/m]$	-	0.5	0.	
PS	loss/cycle [ions]	$7.6 * 10^{12}$	$8.48 * 10^{12}$	$4.5 * 10^{10}$	
	loss/cycle/l [ions/m]	$1.2 * 10^{10}$	$1.4 * 10^{10}$	$7.2 * 10^7$	
	E _{loo} /cycle[k I]	12.4	8	0.25	
	$P_{loss,average}[W/m]$	3.3	2.2	0.12	
SPS	loss/cycle [ions]	$3.8 * 10^{12}$	$0.53 * 10^{12}$	$0.2 * 10^{10}$	
	loss/cycle/l [ions/m]	$54 * 10^{8}$	$7.6 * 10^{7}$	$3*10^{5}$	
	E _{lost} /cycle[k.I]	10.3	16 9	0.27	
	$P_{loss,average}[W/m]$	0.25	0.4	0.01	
Tota1	loss/cycle [ions]	$11.4 * 10^{12}$	$9.7 * 10^{12}$	$5*10^{10}$	
	E _{lost} /cycle [kJ]	22.7	25.0	0.52	

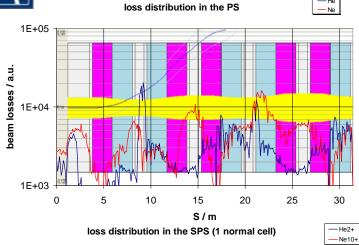
- 18Ne case given for bottom-up analysis
- **Deficiency factor ~25**

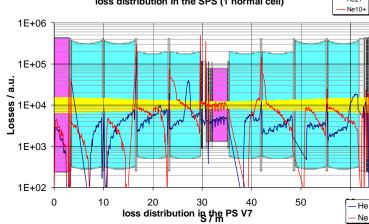
- PS and SPS comparable for CNGS and Beta-beam operation at design values
- PS exposed to highest power losses overall

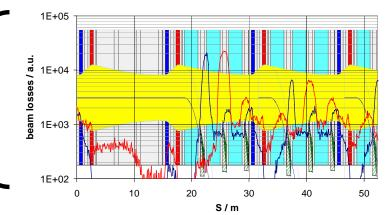


Loss distribution and dyn. vacuum

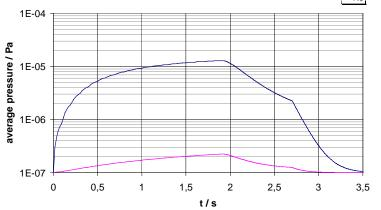




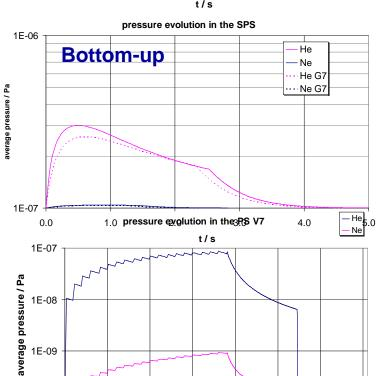




Pressure evolution due to desorption







1.5

t/s

2.5

3

3.5

SPS



P. Spiller, GSI

1E-09

1E-10

0.5



Beyond baseline



- Each a comment on a
 - EC beta beam
 - High gamma facility



EC: A monochromatic neutrino



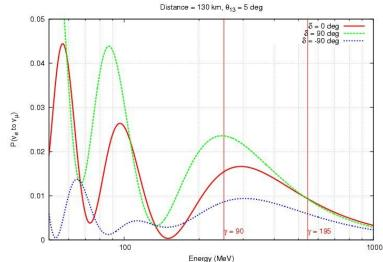
beam

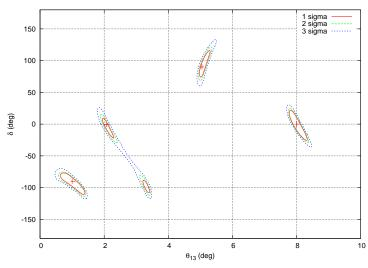
Decay	T _{1/2}	$BR_{\scriptscriptstyle V}$	EC/v	I_{EC}^{β}	B(GT)	E_GR	$\Gamma_{\sf GR}$	Q_{EC}	Eν	ΔE_{ν}
¹⁴⁸ Dy→ ¹⁴⁸ Tb [*]	3.1 m	1	0.96	0.96	0.46	620		2682	2062	
¹⁵⁰ Dy→ ¹⁵⁰ Tb [*]	7.2 m	0.64	1	1	0.32	397		1794	1397	
¹⁵² Tm2 ⁻ → ¹⁵² E _T [*]	8.0 s	1	0.45	0.50	0.48	4300	520	8700	4400	520
¹⁵⁰ Ho2 ⁻ → ¹⁵⁰ Dy [*]	72 s	1	0.77	0.56	0.25	4400	400	7400	3000	400



- It creates a excellent neutrino beam, but ...
 - Production rate feasible and sufficient?
 - Effective beam preparation of not-fully stripped ions
 - Acceleration of partly stripped ions
 - Charge-state change during acceleration
- Beyond EURISOL DS: Who will do the design?
- Is ¹⁵⁰Dy the best isotope?

M. Lindroos et al.



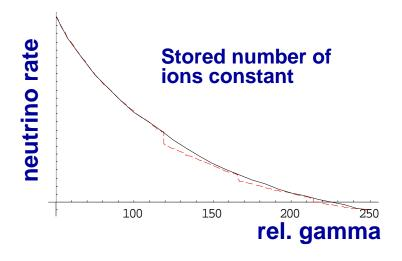




High gamma facility



SPS acceleration is limited to γ =150 (250) for ⁶He (¹⁸Ne)



- High gamma facility would need more ions stored to reach same neutrino rate
- Acceleration to higher gamma implies longer cycle
 - baseline scenario at limit of space charge and tune shift



Conclusions



- Beta-beam design study is advancing well, encouraging results already obtained.
- Main efforts will now focus on ¹⁸Ne shortfall.
 - Improvements on production side required
- Baseline parameters fixed
 - Study goes now into detail of different machines and aspects
- Going beyond the base line design at a later stage with additional accumulation rings, and other new machines (green-field) may open the way to important performance enhancements.